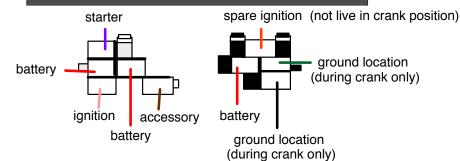
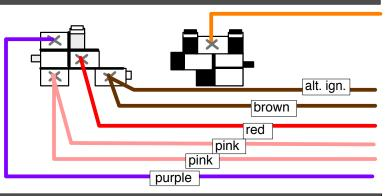
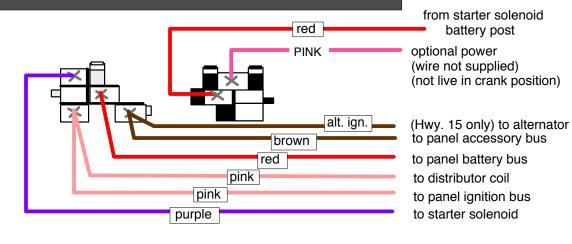
## **GENERAL PURPOSE FUNCTIONS**



connection to the: Highway 22 wiring system Power Plus 13, 16, and 20 wiring systems



connection to the: Highway 15 wiring system Comp- 9 wiring system



NOTE:

- 1. All connector cavities in the black and white connectors use a 56 series .25 female terminal with the exception of the "spare ignition cavity" which requires the wider 59 series .31 female terminal included in the bag.
- 2. After installing the proper wires into the ignition switch connectors, the white connector should be plugged into the ignition switch first, then the black connector. The black connector must be plugged into switch, as this will lock the white connector to switch.

(wire not supplied) (not live in crank position)

optional power

(Hwy. 22 only) to alternator to panel accessory bus

battery post

to panel battery bus

to distributor coil (not used on PP13 and 20)

to panel ignition bus (PP13 and 20) to starter solenoid



www.americanautowire.com 856-933-0801

PART #

500257

**DESCRIPTION: IGNITION SWITCH CONNECTION KIT GM COLUMN MOUNT** 

92964516 instruction sheet

Rev 10.0 10/25/2011